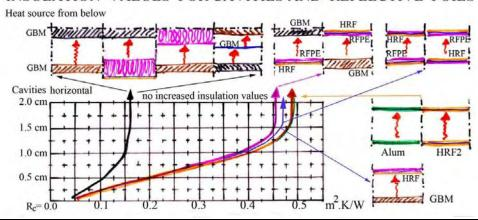
## THERMAL INSULATION VALUES FOR CAVITIES AND REFLECTIVE FOILS

Insulation values for horizontal cavities with <u>heat flow from below</u>, such as **ceilings**.

Height in cm	GBM-GBM Black Line: R <sub>C</sub> = m <sup>2</sup> .K/W	GBM-RFPE RFPE-GBM Pink Line: R <sub>C</sub> = m <sup>2</sup> .K/W	GBM-HRF, HRF-RFPE HRF-GBM Blue Line: R <sub>C</sub> = m <sup>2</sup> .K/W	HRF-HRF HRF-Alum Alum-Alum, Alum-HRF Orange and Green Lines: R <sub>C</sub> = m <sup>2</sup> .K/W
0.1	0.035	0.04	0.04	0.04
0.5	0.11	0.2	0.2	0.2
0.7	0.13	0.27	0.28	0.28
1.0	0.15	0.38	0.39	0.4
>1.5	0.16	0.45	0.47	0.48

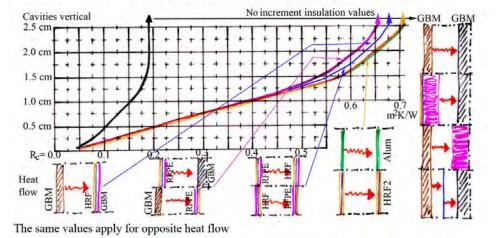
## INSULATION VALUES FOR CAVITIES AND REFLECTIVE FOILS



Insulation values for vertical cavities, in both horizontal directions, such as with walls.

Height in cm	GBM-GBM Black Line: R <sub>C</sub> = m <sup>2</sup> .K/W	GBM-RFPE RFPE-GBM Pink Line: R <sub>C</sub> = m <sup>2</sup> .K/W	GBM-HRF, HRF-RFPE HRF-GBM Blue Line: R <sub>C</sub> = m <sup>2</sup> .K/W	HRF-HRF HRF-Alum Alum-Alum, Alum-HRF Orange and Green Lines: R <sub>C</sub> = m <sup>2</sup> .K/W
0.1	0.035	0.04	0.04	0.04
0.5	0.11	0.2	0.2	0.2
0.7	0.13	0.28	0.28	0.28
1.0	0.15	0.39	0.39	0.4
1.5	0.17	0.55	0.56	0.58
2.0	0.17	0.61	0.62	0.64
2.5	0.18	0.68	0.69	0.71
>3.0	0.19	0.68	0.69	0.71

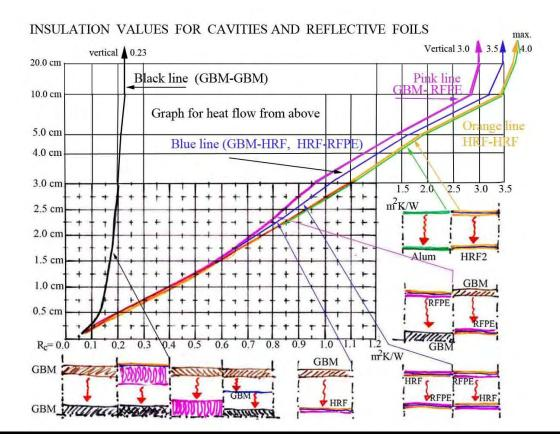
## INSULATION VALUES FOR CAVITIES AND REFLECTIVE FOILS



## THERMAL INSULATION VALUES FOR CAVITIES AND REFLECTIVE FOILS

Insulation values for horizontal cavities with heat flow from above, such as floors.

Height in cm	GBM-GBM Black Line: R <sub>C</sub> = m <sup>2</sup> .K/W	GBM-RFPE RFPE-GBM Pink Line: R <sub>C</sub> = m <sup>2</sup> .K/W	GBM-HRF, HRF-RFPE HRF-GBM Blue Line: R <sub>C</sub> = m <sup>2</sup> .K/W	HRF-HRF HRF-Alum Alum-Alum, Alum-HRF Orange and Green Lines: R <sub>C</sub> = m <sup>2</sup> .K/W
0.1	0.035	0.04	0.04	0.04
0.5	0.11	0.2	0.2	0.2
0.7	0.13	0.28	0.28	0.28
1.0	0.15	0.39	0.39	0.4
1.5	0.17	0.55	0.56	0.58
2.0	0.18	0.72	0.74	0.76
2.5	0.185	0.86	0.88	0.92
3.0	0.19	0.96	1.02	1.1
4.0	0.20	1.15	1.2	1.45
5.0	0.21	1.5	1.6	1.7
10.0	0.21	2.8	3.2	3.5
>20.0	0.23	3.0	3.5	4.0



The calculations are based on reflectivity (r) and emissivity ( $\epsilon$ ) of materials:  $r + R_C + \epsilon = 1$  in which the  $R_C$  is the insulation value of the foil itself (very little).

GBM All General Building Materials ( $\varepsilon = 0.9$ ; r = 10%)

HRF or HRF2 Highly Reflective Foil and 2 sided HRF ( $\epsilon$  = 0.04, r = 95%)

RFPE Reflective Foil with 3 mm Polyethylene foam backing ( $\varepsilon = 0.1$ , r = 90%)

Alum Aluminium Foil, both sides ( $\varepsilon = 0.04$ , r = 95%)

When the reflectivity of the foil is less than 90%, an intermediate line can be drawn.

Pages 16 and 17 of the Technical Working Paper #3 ~ Tables for Thermal Insulation. For more information see: <a href="https://www.nienhuys.info">www.nienhuys.info</a> (page thermal insulation).